





I JSI HEALTH


# Nurturing Connection And Care

Healthcare is constantly changing, presenting complex new challenges that demand innovative solutions. At JSI, we address these challenges by creating inspiring, adaptable spaces that empower compassionate care. By embracing a forward-thinking approach, leveraging purposeful design, and prioritizing innovations that foster connected care, we inspire individuals to love where they thrive, love where they care, and love where they heal.


### Future-Focused

I JSI HEALTH

As care delivery evolves, healthcare spaces must keep pace. Combining our product expertise with your insight into patient and caregiver needs, we create adaptable environments that empower everyone. Our portfolio prioritizes flexibility, ensuring facilities can seamlessly respond to today's demands and tomorrow's unexpected challenges.



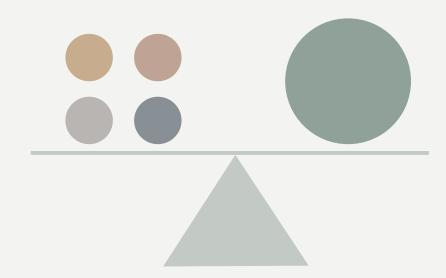
**Designing Fluid Versus Fixed Spaces** 





## Purposeful Design

Design should enhance user experience and create lasting value. We leverage design innovation, healthcare expertise, and bespoke capabilities to advance patient and caregiver well-being and maximize ROI. By prioritizing flexibility and responsiveness, our human-centered solutions streamline efficiency, adapt to change, and optimize comfort—while seamlessly aligning with your design vision.



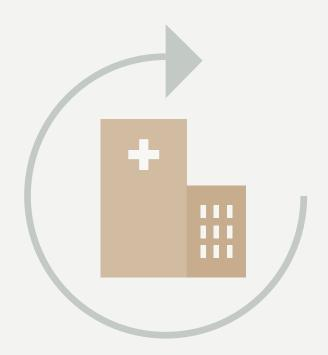
**Balancing We Versus Me Comfort** 



### **Connected Care**

I JSI HEALTH

Exceptional care thrives in environments that foster connection and belonging. Guided by your vision, we design calming, inclusive spaces that support every caregiver need and patient encounter. Addressing challenges like caregiver burnout and patient satisfaction, our integrated portfolio enhances care and encourages engagement throughout an entire facility—delivering better experiences for all.



**Supporting Holistic Connected Care** 





I JSI HEALTH

## **Patient Spaces**

JSI Health redefines patient spaces with warmth and functionality. Our exam and treatment areas prioritize comfort, efficiency, and well-being, supporting patients and practitioners in a reassuring healing environment. Strategically placed furnishings and supportive seating enhance care and promote a sense of security and belonging.









TREATMENT AREAS

#### **EXAM ROOMS**

#### **PATIENT ROOMS**

### **Exam Rooms**

I JSI HEALTH

Exam rooms support a range of patient interactions, from in-person physical assessments to virtual consultations. Thoughtfully designed spaces enhance efficiency, privacy, and communication, ensuring seamless and inclusive care for diverse health needs.











PATIENT SPACES







ADMINISTRATIVE SPACES



**EXAM ROOMS** 

**PATIENT ROOMS** 

TREATMENT AREAS

GENERAL | CONSULTATION | TELE-HEALTH

## **Exam Rooms**

#### General

Designed for routine check-ups and physical exams, these rooms should prioritize patient comfort and accessibility while supporting flexibility and interaction.

- Forge Casework
- Kindera Recliner
- Collective Motion Stool















**PATIENT ROOMS** TREATMENT AREAS

GENERAL | CONSULTATION | TELE-HEALTH

### **Exam Rooms**

#### Consultation

Well-designed consultation rooms should incorporate comfortable seating for patients and family members, calming aesthetics to reduce anxiety, and purposeful layouts that enhance provider-patient interactions.

- Forge Casework
- Kindera Recliner
- Satisse Chairs
- Collective Motion Stool
- Lok Table











ADMINISTRATIVE SPACES

**EXAM ROOMS PATIENT ROOMS** 

TREATMENT AREAS

GENERAL | CONSULTATION | TELE-HEALTH

### **Exam Rooms**

#### Tele-Health

I JSI HEALTH

These technology-equipped spaces should be designed for seamless virtual consultations while maintaining flexibility to allow for needed adaptations that maximize efficiency.

- Proxy Sit-To-Stand
- Vision Height-Adjustable Table
- Vision Mobile Pedestal
- Cosgrove Chair
- Forge Casework
- Nosh Table




**PATIENT ROOMS** 

TREATMENT AREAS

### **Patient Rooms**

I JSI HEALTH

Well-designed patient rooms balance comfort, efficiency, and support for patients, families, and caregivers. From acute care to outpatient settings, these environments promote healing while fostering collaboration and connection between all involved in the healing journey.



















**PATIENT ROOMS** TREATMENT AREAS

ACUTE | ACUITY ADAPTABLE | SPECIALTY

### **Patient Room**

#### Acute

Thoughtfully designed acute care rooms prioritize efficient, active treatment while integrating dedicated zones for guests and family members to enhance patient support and recovery.

- Kindera Recliner
- Forge Casework
- Somna Sleep Sofa
- Copilot Table













TREATMENT AREAS

**ACUITY ADAPTABLE** 

**PATIENT ROOMS** 

**SPECIALTY** 

### **Patient Room**

#### **Acuity Adaptable**

Acuity-adaptable rooms allow patients to remain in the same space as their medical needs evolve, enhancing safety, improving efficiency, and ensuring a seamless patient experience.

- Kindera Recliner
- Somna Sleep Sofa
- Copilot Table
- Teekan Lounge
- Forge Casework













ADMINISTRATIVE SPACES

TREATMENT AREAS

ACUTE ACUITY ADAPTABLE

**PATIENT ROOMS** 


**SPECIALTY** 

### **Patient Room**

#### **Specialty**

Specialty patient rooms are thoughtfully designed to support specific medical needs, integrating specialized equipment, patient comfort, and collaborative care to enhance treatment and recovery.

- Forge Casework
- Arwyn Lounge
- Somna Sleep Sofa
- Copilot Table



**PATIENT ROOMS** 

TREATMENT AREAS

### **Treatment Areas**

I JSI HEALTH

Treatment rooms support a range of medical services, from routine care to specialized therapies like infusion. Prioritize comfort, safety, and emotional well-being in the design of these spaces to help patients feel at ease while receiving essential care.

















ADMINISTRATIVE SPACES



**PATIENT ROOMS** TREATMENT AREAS

SUPPORTIVE PRIVATE MODULAR

### **Treatment Areas**

#### **Supportive**

Designed to accommodate friends and family, this space encourages a reassuring presence during treatment to foster patient comfort and support.

- Kindera Recliner
- Poet Lounge
- Forge Casework
- 4 Copilot Table





**PATIENT ROOMS** 

TREATMENT AREAS

SUPPORTIVE PRIVATE MODULAR

## **Treatment Areas**

#### **Private**

I JSI HEALTH

Providing a quiet, inviting environment where patients can receive care, reflect, and rest in solitude supports privacy, dignity, and peace of mind.

- Kindera Recliner
- Moto Media Unit
- 3 Arwyn Table











ADMINISTRATIVE SPACES

**EXAM ROOMS** 

**PATIENT ROOMS** 

TREATMENT AREAS

SUPPORTIVE PRIVATE MODULAR

### **Treatment Areas**

#### Modular

Built for adaptability, modular treatment areas can easily scale or reconfigure to meet shifting care demands—maximizing space, efficiency, and resource use.

- Kindera Recliner
- BeSpace Casegoods








I JSI HEALTH

## **Community Spaces**

We've crafted products that support waiting areas, cafés, and lounges to provide peace and comfort for patients and their families. Blending functionality and adaptability with inviting aesthetics, our furniture creates a welcoming experience, offering visitors a moment of respite that contributes to their overall well-being.







LOBBY + WELCOMING


**COMMUNITY ENVIRONMENTS** 

CAFÉ + DINING

## Lobby + Welcoming

I JSI HEALTH

Create a welcoming first impression for patients and guests with adaptable lobby spaces and waiting areas that balance comfort, functionality, and aesthetics. Enhance flexibility with modular furniture that allows these areas to accommodate various needs.









CAFÉ + DINING

**COMMUNITY ENVIRONMENTS** 

TRADITIONAL | MULTI-FUNCTIONAL | MODULAR

## Lobby + Welcoming

#### **Traditional**

I JSI HEALTH

Residential-inspired layouts help ease patient stress while providing comfortable, easily rearranged seating ensures spaces can adapt to evolving needs.

- Satisse Guest Seating
- Satisse with Glide Linking Corner Table
- Prost Coffee Table
- Moto Table
- Bourne Seating
- Teekan Lounge



CAFÉ + DINING

TRADITIONAL | MULTI-FUNCTIONAL | MODULAR


## Lobby + Welcoming

#### **Multi-Functional**

I JSI HEALTH

Multi-functional welcoming spaces respond to diverse needs, offering worksurfaces for multitasking, lounge areas for comfort and privacy, and seating to support a variety of postures.

- Arwyn Crossover Lounge
- Reef High Table
- Bourne Stools
- Oxley Bench
- Trail Table
- Totem Pods



LOBBY + WELCOMING

**COMMUNITY ENVIRONMENTS** 

CAFÉ + DINING

TRADITIONAL | MULTI-FUNCTIONAL | MODULAR

## Lobby + Welcoming

#### Modular

I JSI HEALTH

Welcoming areas featuring modular, curvilinear furniture create fluid, adaptable social spaces that enhance comfort and encourage natural interaction.

- Connect Curvilinear Lounge
- Connect Tables
- Satisse Lounge




## **Community Environments**

I JSI HEALTH

Community environments are spaces for connection, learning, and support. From social gathering spots to resource hubs and family spaces, these adaptable areas improve access to care and enhance the patient, family, and caregiver experience.









LOBBY + WELCOMING





**COMMUNITY ENVIRONMENTS** 

CAFÉ + DINING

VERSATILE | ADAPTABLE | MULTI-FUNCTIONAL

## **Community Environments**

#### Versatile

I JSI HEALTH

Versatile community environments prioritize flexible seating arrangements to optimize real estate and accommodate shifting demands.

- Satisse Lounge
- Satisse Guest
- Satisse Attached Tables



LOBBY + WELCOMING **COMMUNITY ENVIRONMENTS** 

**VERSATILE** 

CAFÉ + DINING

ADAPTABLE | MULTI-FUNCTIONAL

## **Community Environments**

#### Adaptable

I JSI HEALTH

Adaptable community environments serve a variety of needs by offering diverse seating options and areas for privacy, collaboration, work, and consultation, enhancing the patient experience and access to care.

- Arwyn Crossover Lounge
- Moto Table
- Anthology Table
- Arwyn Swivel

- Reef High Table
- Totem Pods
- Nosh Tables
- 10 Wink Stools





LOBBY + WELCOMING

**COMMUNITY ENVIRONMENTS** 

CAFÉ + DINING

VERSATILE

ADAPTABLE

**MULTI-FUNCTIONAL** 

## **Community Environments**


#### **Multi-Functional**


I JSI HEALTH

Multi-functional environments accommodate the broadest range of needs, providing diverse seating options to support different mobility levels and setting variations that balance social and private interaction preferences.

- 1 Wink Stools
- 2 Wink Chairs
- Satisse Lounge
- Bourne Lounge
- Nosh Tables

- Arwyn Tables
- 7 Forge Casework
- Cāav Lounge
- 9 Native Media Unit





LOBBY + WELCOMING


**COMMUNITY ENVIRONMENTS** 

CAFÉ + DINING

## Café + Dining

I JSI HEALTH

Dining and café spaces serve as essential hubs for nourishment, connection, and respite. Thoughtfully designed with flexible seating and hospitality-inspired elements, these spaces support well-being, encourage social interaction, and enhance patient satisfaction.









LOBBY + WELCOMING **COMMUNITY ENVIRONMENTS**  CAFÉ + DINING

CAFÉ LOUNGE HOSPITALITY LOUNGE DINING HALL

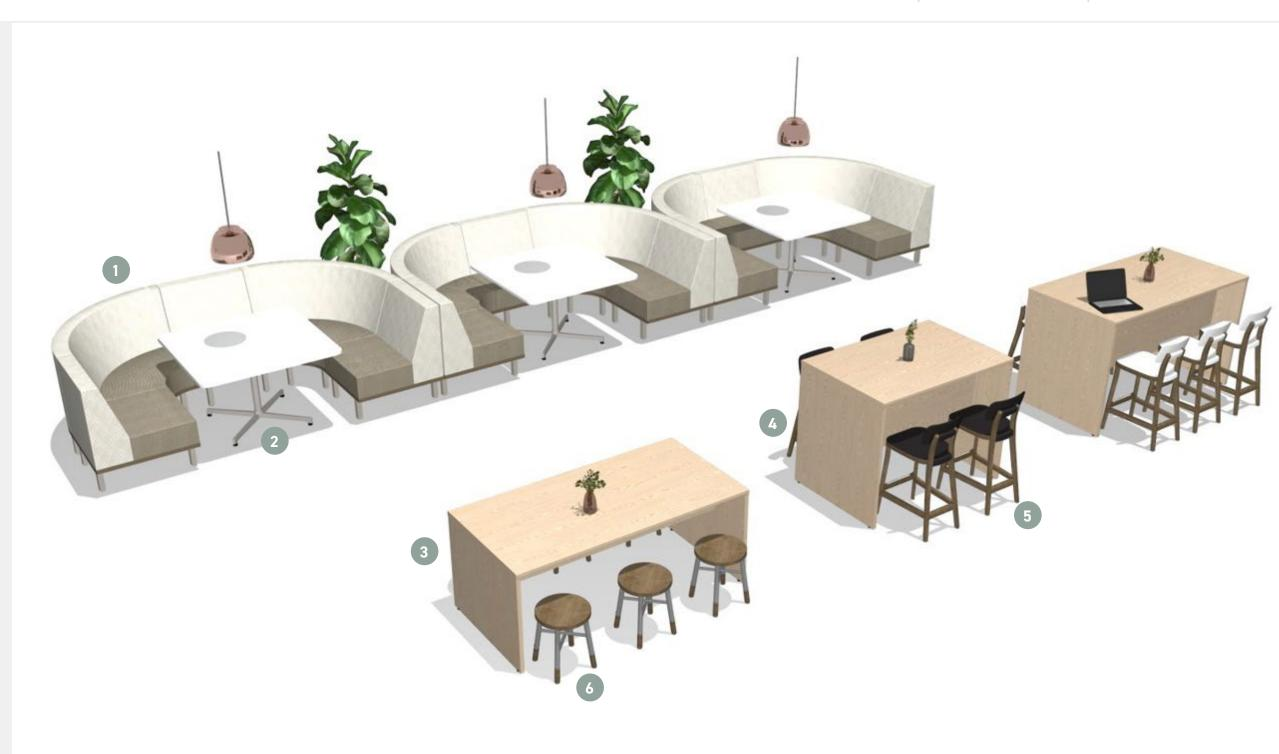
## Café + Dining

#### Café Lounge

I JSI HEALTH

Infusing Café Lounge settings throughout a facility—with varied seating and surface heights to accommodate different postures, tasks, and interactions—creates inviting spaces where patients and families can relax, recharge, and connect.

- Connect Curvilinear Lounge
- Nosh Tables
- Reef Lower Tables
- Reef High Tables
- Jude Stools
- Mackey Stools



CAFÉ + DINING

**CAFÉ LOUNGE** 

HOSPITALITY LOUNGE DINING HALL

## Café + Dining

#### **Hospitality Lounge**

I JSI HEALTH

Hospitality lounges redefine traditional healthcare dining areas by offering personal space for focus, integrated technology for connectivity, and readily available refreshments to support both relaxation and productivity.

- Teekan Lounge
- Nosh Tables
- Jude Stools & Chairs
- Romy Tables
- Bourne Tables
- Forge Casework
- 7 Totem Pods



LOBBY + WELCOMING

**COMMUNITY ENVIRONMENTS** 

CAFÉ + DINING

CAFÉ LOUNGE HOSPITALITY LOUNGE

**DINING HALL** 

## Café + Dining

#### **Dining Hall**

I JSI HEALTH

Often the most utilized spaces in health facilities, dining halls serve as dynamic hubs where patients, families, and staff can gather and refuel with a mix of seated and standing-height options that enhance comfort and choice.

- Teekan Lounge
- Nosh Tables
- Bryn Stools
- Reef High Table
- Wink Chairs






I JSI HEALTH

## **Caregiver Spaces**

Our furniture for caregiver spaces balances practicality and comfort. Efficient work areas and private offices minimize distractions, allowing caregivers to focus, while nourishment and respite spaces provide a place to relax, recharge, and connect. Thoughtful design elements create a calming environment that supports the well-being of those who provide care.









**NURSES STATIONS** 

**PRIVATE OFFICE** 

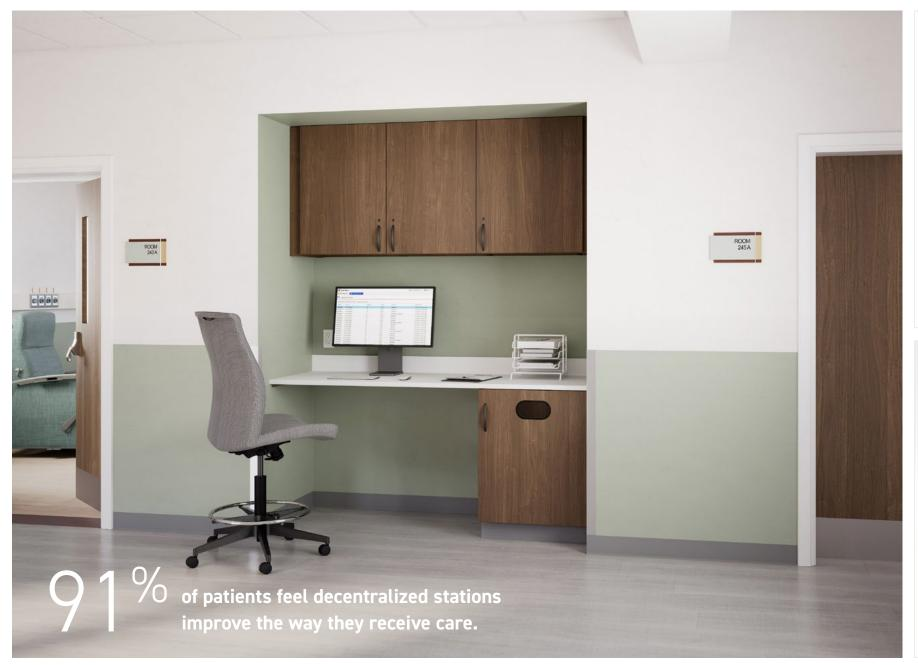
**NOURISHMENT + RESPITE** 

CONSULTATION

### **Nurses Stations**

I JSI HEALTH

Operating as a central hub for caregiving, nurses stations should be designed for efficiency and accessibility. Prioritizing organization and functionality supports caregivers in managing tasks and enhancing patient outcomes.









PRIVATE OFFICE

**NOURISHMENT + RESPITE** 

CONSULTATION

DECENTRALIZED | WORKSTATION | CENTRALIZED

### **Nurses Stations**

#### **Decentralized**

I JSI HEALTH

Decentralized stations improve visibility, streamline workflow, and enhance care delivery by bringing caregivers closer to patients, while thoughtful, ergonomic design supports efficiency, well-being, and collaboration.

- Forge Casework
- Proxy Sit -To-Stand



**NURSES STATIONS** 

**PRIVATE OFFICE** 

**NOURISHMENT + RESPITE** 

CONSULTATION

DECENTRALIZED

WORKSTATION | CENTRALIZED

### **Nurses Stations**

#### Workstation

I JSI HEALTH

Caregiver workstations should support a range of postures and work styles, offering comfort and ergonomics while fostering seamless collaboration and efficient task management.

- Vision Casegoods
- Proxy Sit-to-Stand



**NURSES STATIONS** PRIVATE OFFICE

**NOURISHMENT + RESPITE** 

CONSULTATION

DECENTRALIZED | WORKSTATION | CENTRALIZED

### **Nurses Stations**

#### Centralized

I JSI HEALTH

Centralized stations serve as the hub of caregiver activity, providing a cohesive space for team collaboration, communication, and oversight while ensuring efficient access to resources and patient information.

- Forge Casework
- Proxy Sit-To-Stand



PRIVATE OFFICE

**NOURISHMENT + RESPITE** 

CONSULTATION

## **Private Office**

I JSI HEALTH

Caregivers constantly shift between patient care and administrative tasks, requiring spaces that support focus and collaboration. Private offices provide a multi-functional environment that minimizes interruptions while enhancing efficiency, well-being, and overall job satisfaction.









PRIVATE OFFICE

**NOURISHMENT + RESPITE** 

CONSULTATION

CONSULTATIVE | HEIGHT-ADJUSTABLE | SHARED

## **Private Office**

### Consultative

I JSI HEALTH

Create a multi-functional environment for caregivers and maximize available space. Consultative private offices support focused work, patient and family discussions, and collaborative meetings.

- Vision Casegoods
- Proxy Swivel
- Arwyn Lounge
- Teekan Lounge
- Nosh Table



PRIVATE OFFICE

**NOURISHMENT + RESPITE** 

CONSULTATION

CONSULTATIVE | HEIGHT-ADJUSTABLE | SHARED

## **Private Office**

## Height-Adjustable

I JSI HEALTH

Private offices equipped with height-adjustable surfaces allow healthcare professionals to work comfortably in seated or standing positions as they transition between focused tasks, meetings, and consultations.

- Vision Casegoods
- Arwyn Lounge
- Garvey R5 Swivel



PRIVATE OFFICE

**NOURISHMENT + RESPITE** 

CONSULTATION

CONSULTATIVE | HEIGHT-ADJUSTABLE | SHARED

## **Private Office**

### Shared

I JSI HEALTH

Shared private offices optimize space while fostering collaboration, providing caregivers a flexible, efficient environment for focused work and team interactions.

- Vision Casegoods
- Proxy Swivel
- Anthology Table
- Arwyn Lounge



**PRIVATE OFFICE** 

**NOURISHMENT + RESPITE** 

CONSULTATION

## Nourishment + Respite

I JSI HEALTH

Alleviate stress and fatigue for staff by designing respite spaces that support rest, recovery, and rejuvenation—helping them recharge so they can continue providing exceptional care.













ADMINISTRATIVE SPACES



**PRIVATE OFFICE** 

**NOURISHMENT + RESPITE** 

CONSULTATION

RESTORATIVE ON-CALL CONNECTION

#### **NURSES STATIONS**

# Nourishment + Respite

### Restorative

I JSI HEALTH

Provide caregivers with a quiet, comfortable, and inviting space for solo respite and reflection so they can relax, reset, and regain focus between demanding tasks.

- Indie Lounge
- Forge Casework









**PRIVATE OFFICE** 

**NOURISHMENT + RESPITE** 

CONSULTATION

RESTORATIVE ON-CALL CONNECTION

# Nourishment + Respite

### On-Call

I JSI HEALTH

Designed for comfort and efficiency, on-call spaces support rest, focus, and readiness for caregivers working long shifts, ensuring they stay alert and prepared for immediate patient needs.

- Somna Sleep Sofa
- Copilot Table
- Flux Casegoods







CONSULTATION

**PRIVATE OFFICE** 

**NOURISHMENT + RESPITE** 

RESTORATIVE ON-CALL CONNECTION

# Nourishment + Respite

### Connection

I JSI HEALTH

Create a welcoming space where caregivers can connect, unwind, and enjoy refreshments. Thoughtfully designed for social interaction and relaxation, this environment fosters well-being and camaraderie.

- Teekan Lounge
- Arwyn Lounge
- Bryn Stools
- Bourne Tables
- Poet Lounge
- Poet Tables
- Anthology Credenza
- Nosh Tables



ADMINISTRATIVE SPACES

**NURSES STATIONS** 

**PRIVATE OFFICE** 

**NOURISHMENT + RESPITE** 

CONSULTATION

## Consultation

I JSI HEALTH

Consultation spaces enable communication between patients, families, and providers, supporting education, tele-health, and care planning. Create a supportive experience with technology access, comfortable furnishings, and a welcoming atmosphere.









**NOURISHMENT + RESPITE** 

CONSULTATION

**EDUCATION** 

FAMILY TELE-HEALTH

## Consultation

### **Education**

I JSI HEALTH

Equipped with technology, educational materials, and comfortable seating, these spaces empower patients and family members to better understand diagnosis and treatment plans so they can take an active role in their care.

- Kyla Stools
- Connect Lounge
- Totem Pods
- Arwyn Tables
- Moto Entertainment Center
- Native Table



**PRIVATE OFFICE** 

**NOURISHMENT + RESPITE** 

CONSULTATION

**EDUCATION** 

FAMILY TELE-HEALTH

## Consultation

I JSI HEALTH

## **Family**

Enhance the care experience for patients and their families by creating inviting, residentialstyle consultation spaces where families can engage in care discussions and make informed decisions together.

- Arwyn Lounge
- Flux Casegoods



PRIVATE OFFICE

**NOURISHMENT + RESPITE** 

CONSULTATION

EDUCATION | FAMILY | TELE-HEALTH

## Consultation

### Tele-Health

I JSI HEALTH

Facilitate seamless virtual care with technology-enabled tele-health spaces that enhance accessibility and convenience for patients and caregivers.

- Proxy Sit-To-Stand
- Indie Privacy Screen
- Moto Lounge
- Lok Table
- Copilot Table
- Vision Table





I JSI HEALTH

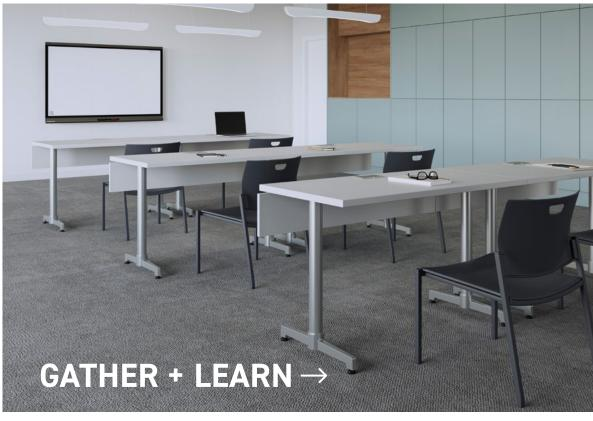
# **Administrative Spaces**

Our versatile portfolio creates administrative spaces that promote efficiency, well-being, and learning. Collaborative workstations foster engagement and knowledge sharing, while meeting and conference spaces support communication and strategic planning. Nourishment and respite areas encourage interaction and rejuvenation, helping healthcare professionals perform at their best.









**REFUEL + RECHARGE** 

**MEETING GATHER + LEARN** 


# Workspace

I JSI HEALTH

Administrative workspaces are essential to healthcare operations, boosting efficiency and enhancing staff engagement. Balance private, open, and shared spaces to support diverse work styles and keep teams connected in a fast-paced environment.









REFUEL + RECHARGE

**MEETING** 

**GATHER + LEARN** 

**BREAKOUT** 

FOCUSED OPEN


# Workspace

I JSI HEALTH

### **Breakout**

To mitigate burnout for administrative staff, breakout spaces offer comfortable, private nooks for focused work, quiet calls, or a moment to recharge in a busy healthcare environment.

- Cāav Lounge
- Poet Lounge
- Poet Pull-Up Table



**REFUEL + RECHARGE** 

**MEETING** 

**GATHER + LEARN** 

**BREAKOUT** 

**FOCUSED** OPEN

## Workspace

I JSI HEALTH

### **Focused**

Maximize space utilization and enhance efficiency by creating focused workspaces that balance privacy for concentrated tasks with adaptable areas for collaboration, consultations, and virtual appointments.

- Flux Casegoods
- Cosgrove Guest
- Garvey R5 Swivel



ADMINISTRATIVE SPACES

WORKSPACE

**REFUEL + RECHARGE** 

**MEETING** 

**GATHER + LEARN** 

BREAKOUT FOCUSED

OPEN

# Workspace

I JSI HEALTH

## Open

Open workspaces foster connection and collaboration while offering the tools needed to support comfort, focus, and productivity for those managing daily healthcare operations.

- Proxy Sit-To-Stand
- Flux Casegoods
- Lok Tables



**GATHER + LEARN** 

**WORKSPACE** 

REFUEL + RECHARGE

**MEETING** 

## Refuel + Recharge

I JSI HEALTH

Provide administrative staff with essential spaces to recharge, refuel, and step away from their daily demands. Thoughtfully designed break rooms and hospitality areas create a supportive environment that fosters well-being, boosts productivity, and helps staff stay energized.











**MEETING** 



WORKSPACE

REFUEL + RECHARGE

BREAK ROOM | HOSPITALITY SUITE | RESPITE

# Refuel + Recharge

### **Break Room**

I JSI HEALTH

Designed for quick escapes from the workday, break rooms offer staff a casual space to unwind, enjoy refreshments, and prioritize their well-being.

- Nosh Tables
- Forge Casework
- Wink Stools
- Hoopz Chairs



**REFUEL + RECHARGE** 

**GATHER + LEARN** 

BREAK ROOM | HOSPITALITY SUITE | RESPITE



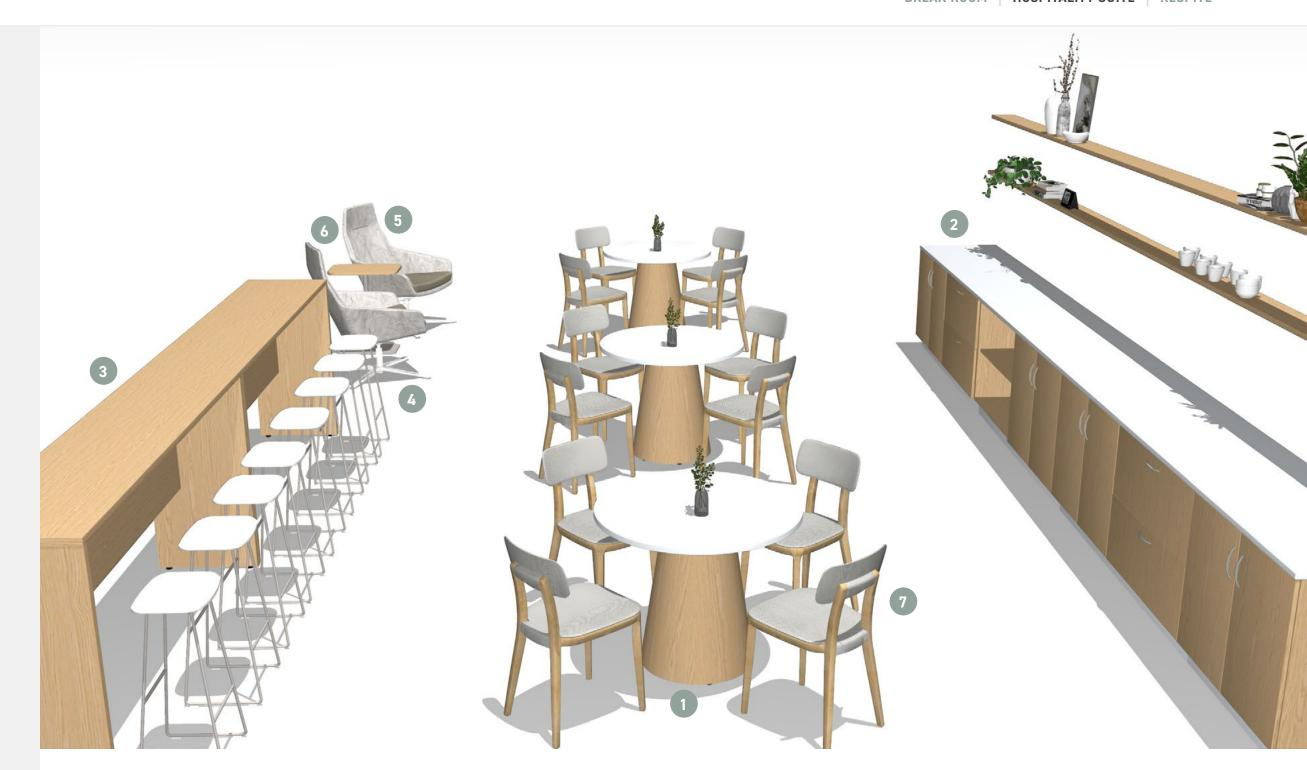
# Refuel + Recharge

## **Hospitality Suite**

I JSI HEALTH

When designed with inviting aesthetics and hospitality-inspired amenities, these lounge-like spaces provide a welcoming environment for staff to refresh, connect, or work in comfort.

- Anthology Tables
- Forge Casework
- Reef High Table
- Kyla Stools
- 5 Aryn Lounge
- Copilot Table
- Jude Chairs



**MEETING** 

**GATHER + LEARN** 

BREAK ROOM | HOSPITALITY SUITE | RESPITE



## Respite

I JSI HEALTH

Respite spaces offer a quiet, comfortable retreat where staff can step away, recharge in peace, and securely store personal belongings supporting employee wellness and retention.

- Forge Lockers
- Moto Tables
- Bryn Chairs
- Reef High Table
- Bourne Stools
- Teekan Lounge





**REFUEL + RECHARGE** 


**MEETING** 

**GATHER + LEARN** 

# Meeting

回 JSI HEALTH

Meeting spaces enable focused, productive discussions without distractions. Designed for small groups, impromptu gatherings, and remote connections, they support seamless communication for strategizing, idea-sharing, and decision-making.











**REFUEL + RECHARGE** 

**MEETING** 

**GATHER + LEARN** 

SMALL GROUP | VIRTUAL | LARGE GROUP

# Meeting

I JSI HEALTH

## **Small Group**

Designed for focused discussions, these intimate spaces foster collaboration with in-person and virtual participants while minimizing distractions.

- Arwyn Swivel
- Copilot Table
- Anthology Credenza
- Teekan Lounge
- Anthology Table



**REFUEL + RECHARGE** 

**MEETING** 

**GATHER + LEARN** 

VIRTUAL LARGE GROUP SMALL GROUP

# Meeting

I JSI HEALTH

### Virtual

With the rise of tele-health and remote work, virtual meeting spaces are designed for seamless digital collaboration, integrating technology to connect in-person and remote participants effortlessly.

- Cosgrove Chairs
- Teekan Lounge
- Moto Casegoods
- Moto Table



**REFUEL + RECHARGE** 

**MEETING** 

**GATHER + LEARN** 

SMALL GROUP | VIRTUAL | LARGE GROUP


# Meeting

I JSI HEALTH

## **Large Group**

Large group settings are dynamic spaces with a mix of seating options that accommodate bigger teams and support information and idea sharing.

- Cosgrove Chairs
- Bryn Stools
- Nosh Tables
- Lok Tables
- Forge Casework
- Flux Wall Panels



REFUEL + RECHARGE


**MEETING** 

**GATHER + LEARN** 

## Gather + Learn

I JSI HEALTH

Training spaces are essential for staff development, improving patient care, and enhancing operational efficiency. Design these environments to be adaptable to support various learning formats, and group sizes, ensuring teams receive continuous learning tailored to their needs.









REFUEL + RECHARGE





**GATHER + LEARN** 

TRAINING INFORMING

## Gather + Learn

## Meeting

I JSI HEALTH

Ideal for impromptu discussions, these semi-private hubs are designed for quick, focused conversations, collaboration, and knowledge sharing.

- Cāav Lounge
- Cāav Tables
- Indie Pods





REFUEL + RECHARGE

**GATHER + LEARN** 

MEETING TRAINING INFORMING



## Gather + Learn

## **Training**

I JSI HEALTH

To support ongoing education, design highly flexible training spaces with mobile tables and chairs that enhance engagement and adapt to diverse learning styles.

- Lok Tables
- Forge Casework
- Knox Chairs



**REFUEL + RECHARGE** 

**GATHER + LEARN** 

MEETING | TRAINING | INFORMING

## Gather + Learn

## Informing

I JSI HEALTH

Informing spaces are relaxed, lounge-like settings that blend comfort with functionality, encouraging organic discussions and information sharing among small groups.

- Cāav Lounge
- Indie Pods
- Mackey Stools
- 4 Cosgrove Chairs





